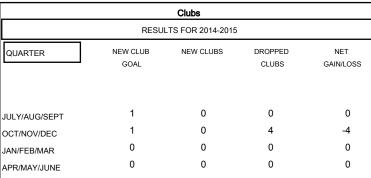


MONTHLY MEMBERSHIP PROGRESS REPORT

District 1 L

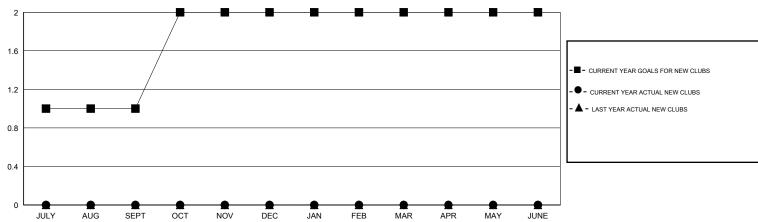
Results as of: 3/31/2015

GMT: THOMAS MATNEY LOCATION ILLINOIS GMT CA 1

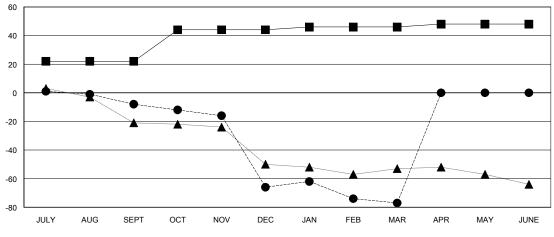


Members							
RESULTS FOR 2014-2015							
QUARTER	NEW MEMBER GOAL	CHARTER AND NEW MEMBERS ADDED	DROPPED MEMBERS	NET GAIN/LOSS			
JULY/AUG/SEPT	22	24	32	-8			
OCT/NOV/DEC	22	11	69	-58			
JAN/FEB/MAR	2	11	22	-11			
APR/MAY/JUNE	2	0	0	0			

GOALS AND ACTUAL NEW CLUBS CUMULATIVE



GOALS AND ACTUAL MEMBERS CUMULATIVE



■- c	URRENT YEAR GOALS FOR NEW
IEMBEE	RS

- CURRENT YEAR ACTUAL MEMBERS

- ▲ - LAST YEAR ACTUAL MEMBERS

DROPPED CLUBS: 4	
DROPPED MEMBERS	
DECEASED	11
CLUB CANCELLED	38
OTHER	74
TOTAL	123

16 CLUBS OF 38 ADDED 1 OR MORE NEW MEMBERS	GENDER DISTRIBUTION MALE 843 (84.05%) FEMALE 160 (15.95%)	
CLICK HERE FOR HEALTH ASSESSMENT DATA	FAMILY UNIT MEMBERS HEAD OF HOUSEHOLD NON-HEAD OF HOUSEHOLD	105 52 53